# PRODUCT ID: 45658

Outdoor Blank-out LED Direct-view Sign

MODEL TCL1010RG-175TS/120-277VAC



DIMENSIONS 10" H x 10" W x 2.5" D (est. 3.298 lbs)

CLASS CLASS: TCL Series

CLASS: TCL Series Control Method: Switch (not included) or external relay.

### CONSTRUCTION

Back Construction: 0.050" Lift-n-Shift Back Cabinet: 1-piece, corrosion resistant, extruded aluminum frame, 2.5" deep. Face Material: 1/8" impact resistant, smoke-tinted polycarbonate (5109) Faces: Single Faced Sign Finish: Duranodic Bronze Mounting Channel: None

### ELECTRICAL

Flashing: Not Included Input Voltage: 120-277 VAC Photodimming: None UL/cUL Listed: Listed for wet locations

#### MESSAGE

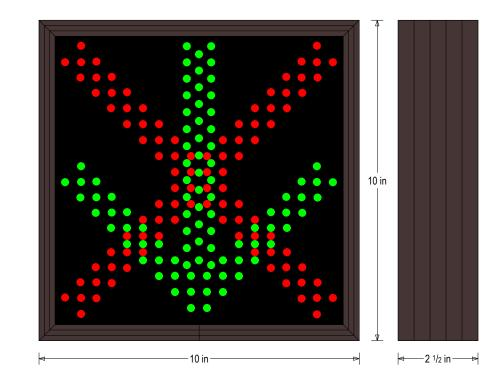
Illumination: Super bright direct view LEDs. Message blanks out when off. Sign Messages: See message table below

MESSAGE	LED/COLOR	HEIGHT	AMPS
Х	Red Wide Angle LED	8.375"	0.048-0.021
Down Arrow	Green Wide Angle LED	8.125"	0.075-0.032
	-		


NOTE: Above messages are independently controlled.

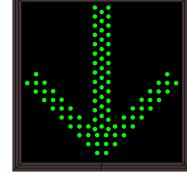
# **Product View**

NOTE: Sign image may not exactly represent the finished product. For illustration purposes only.



## Sample Display Options





Frame Detail

02242023 | DP